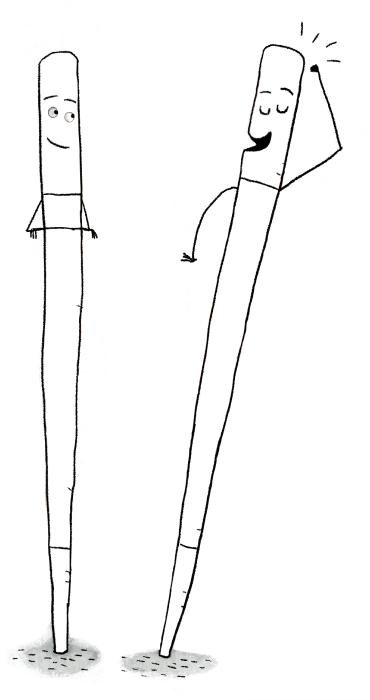

# **Coloring Sheet**





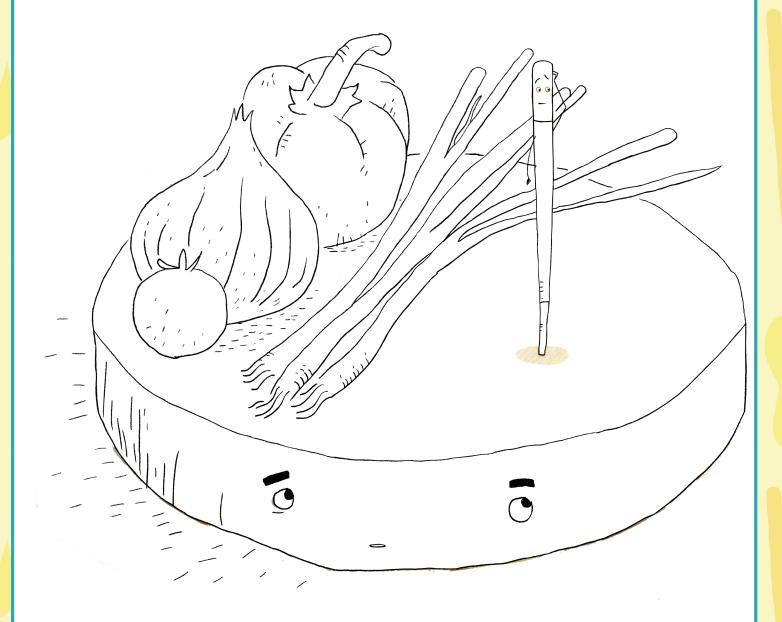


## **Coloring Sheet**






# **Coloring Sheet**







### **Match the Utensil!**

Chopsticks are a natural pair. They go everywhere together!

What other pairs can you identify? In the activity below, match the image on the top row with its perfect pair on the bottom row.



Peanut butter



Pepper



Right shoe




Ketchup



Bacon



Mustard



Eggs



Salt



Left shoe



Jelly

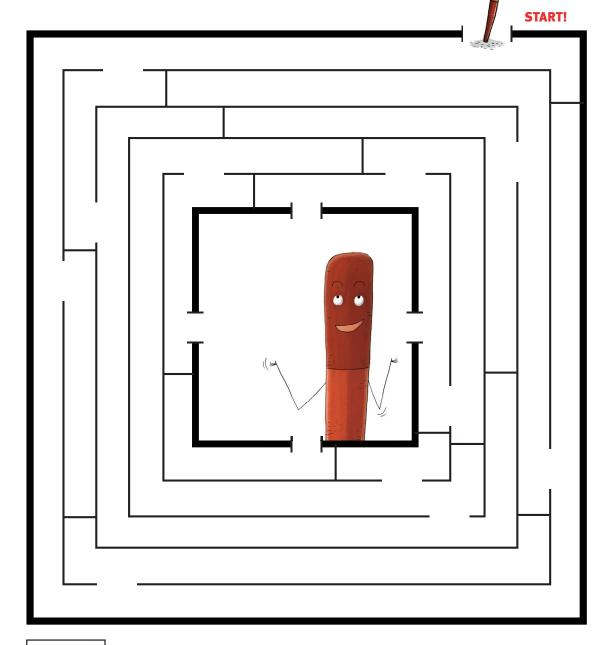
Peanut butter - Jelly Retchup - Mustard Bacon - Eggs Right shoe - Left shoe

Answer key

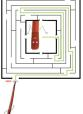


### **Pair the Chopsticks!**

Oh, no! The Chopsticks have been separated! Help Chopstick at the top of the page reunite with his Chopstick friend in the middle. Watch out for dead ends!



Puzzle solution



From Chopsticks by Amy Krouse Rosenthal and Scott Magoon
The adorable companion to Spoon

The adorable companion to *Spoon* Available wherever books are sold



### **Chopsticks Place Mat**

It's the best time of day for a pair of chopsticks—dinnertime!

#### **Instructions:**

Print out the left-and right-side of the place mat (on the following pages) and tape them together, lining them up along the dotted line. For longer-lasting fun for your little chopsticks (and easy cleanup), laminate your place mat at an office-supply or craft store.

